
IS 2160 ECO

Motion Detector for the Wall





- Attractively priced infrared wall sensor
- Watches over entrances, small properties etc.
- Max. reach: 12 m■ Angle of coverage: 160°
- Angle of aperture: 40°

Less is more: the IS 2160 ECO

The attractively priced IS 2160 ECO is ideal for use in smaller-type properties and at entrances. With this model, we offer our customers a sound, quality motion detector from European production. It reliably watches over areas as large as 170 m². The multi-lens divides its detection zone into 260 switching zones and 5 levels. With a reach of up to 12 metres, an angle of coverage of 160° and an angle of aperture of 40°, it provides high-quality technical features. At 600 watts, its overall switching capacity is matched to demand. Both light 'ON' time and twilight response threshold can be selected to suit individual requirements. Benefiting from outstanding, high-quality technology, the IS 2160 ECO from STEINEL Professional takes care of smaller-type lighting tasks with familiar precision and reliability.

Detection zone





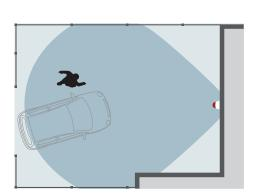


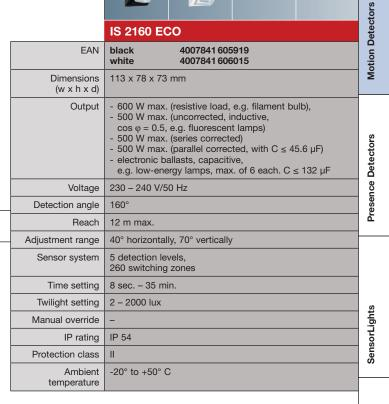
Shroud foils: limit the angle of coverage to suit requirements

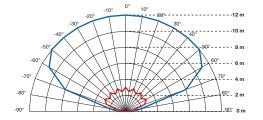
100 mg/m²

Setting capabilities

Detection zone: exact adjustment by tilting and turning







IS 2160 ECO reach, mounting height 1.8 m (blue = tangential walking direction, red = radial walking direction)









Sensor-Switched Floodlights

Wireless Sensor Systems

Support, Service

